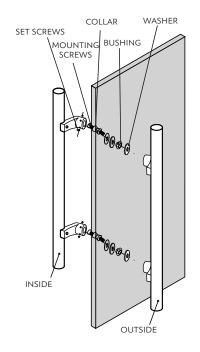
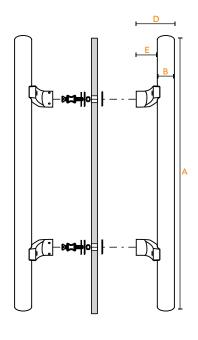

Pro-Line Series TM POSTMOUNT OFFSET PULL HANDLE FOR GLASS, WOOD OR METAL DOORS









MOUNTING OPTIONS	GLASS DOORS UP TO 3/4"	WOOD/METAL DOORS UP TO 1-3/4"
HOLE SIZE DIAMETER	5/8"	5/16"

For a thicker doors mounting hardware must be purchased separately.

Handle Length (A)	Diameter (B)	Center-to-Center (C)	Projection (D)	Clearance (E)
18"	1-1/4"	12"	2-7/8"	1-5/8"
24"	1-1/4"	18"	2-7/8"	1-5/8"
36"	1-1/4"	30"	2-7/8"	1-5/8"
48"	1-1/4"	42"	2-7/8"	1-5/8"
60"	1-1/4"	54"	2-7/8"	1-5/8"
72"	1-1/4"	66"	2-7/8"	1-5/8"
84"	1-1/4"	60"	2-7/8"	1-5/8"

FINISH: Brushed Satin S - Matte Black Powder B - Polished P OVERALL LENGTH (Inches): 18 - 24 - 36 - 48 - 60 - 72 - 84

For customization requests, please contact us at info@strongarhardware.com

For a complete SKU add Finish and Overall length.

SKU#

SH-PRO-316-OLPN -





- 1250



